

ALUMINUM DECO-REFLECTOR PENDANT

DAMP LOCATION XT SERIES

PROJECT:	
QUANTITY:	TYPE:



RPEXT1014XT MT - Textured Silver ORI - Orange Interior FGR - Frosted Glass Ring



RPEXT1014XT GB - Gloss Black ALI - Almond Interior CFG - Centered Frosted Glass Tier



RPEXT1014XT AM - Anodic Malachite GHI - Graphite Interior FGR - Frosted Glass Ring



RPEXT1014XT SFI - Sea Foam Interior 1MR - Single Metal Ring

SERIES	LUMEN	S ¹	C	СТ	DRI	VER / DIMMING ²		MOUNTING ³	TI	ER OPTIONS		NTERIOR ⁷		FINISH ⁷
RPEXT1014XT		83 CR	SI		EX	Electronic Driver,	HM ⁴	Hang Straight	CFG	Center Frosted	MWI ⁸	Matte White	MW ⁸	Matte White
RPEXT1214XT	10L 1000	Lm	27K	2700K		120V/277V	AT ⁴	Hang Straight All Thread		Glass Tier	CCI	Custom Color	MB ⁸	Matte Black
	13L 1300			3000K	00101	1%, 0-10V, 120V/277V	PM ⁴	Rigid Pendant Mount	FGR	Frosted Glass Ring	FCI	Fixture Color	PT ⁸	Platinum Silver
	20L 2000	Lm	35K	3500K	DS2W1	ELV/MLV, 120V	CD ⁴	Cord / Cable Mount	1MR ⁵	Single Metal Ring		Interior	CC	Custom Color
	30L 3000	Lm	40K	4000K	DLTE1	Lutron® 2-Wire Forward	CM ⁴	Cord Mount	TIER	COLOR OPTIONS		See Page 4		See Page 4
	40L 4000	Lm				Phase (MLV), 120V	EMRM	7W Remote EM	FC ⁶	Fixture Color		Full Range of	fo	or Full Range of
	98 CRI		98 CRI DL3		DL3EX	1%, Lutron® EcoSystem®,	EMEN	7W Remote with Enclosure	MW	Matte White		olor Options		Color Options
	10L 1000	Lm 2	7HK	2700K		120V/277V			MB	Matte Black	'	(83-90081)		(83-90081)
	13L 1300	Lm 3	юнк	3000K					PT	Platinum Silver				
	20L 2000	Lm 3	5НК	3500K					SN	Sun Gold				
	30L 3000	Lm 4	юнк	4000K					EG	Evergreen				
									RD	Red Baron				

EXAMPLE: RPEXT1014XT30L30KEX/CD36PT1TCFG

NOTES:
1 Nominal Source Lumens At Any CCT 2 Contact Factory for Additional Options 3 See Mounting Page for Details on Components and Finishes 4 Specify Length in Inches: See Mounting Page for Available Lengths 5 Same Finish as Housing 6 Tier to Match Fixture if Finish Not Specified 7 See Color Page for More Options/Consult Factory for Special Finishes 8 Standard Finishes









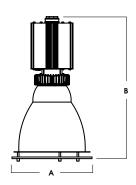


ALUMINUM DECO-REFLECTOR PENDANT

DAMP LOCATION

XT SERIES

HOUSING DIMENSIONS



Dimensioned with RPEXT1014XT with Decorative Trim

	T	
SERIES	Α Α	В
RPEXT1014XT	12.3	21.8
RPEXT1214XT	14.0	23.3

LUMENS / WATTAGE DATA								
PART NUMBER	SOURCE LUMENS ¹	DELIVERED LUMENS ²	SYSTEM WATTS	LPW				
RP1014XT10L	1000	780	8	97.5				
RP1014XT13L	1300	1014	12	84.5				
RP1014XT20L	2000	1560	20	78				
RP1014XT30L	3000	2340	30	78				
RP1014XT40L	4000	3120	40	78				

1 Nominal Source Lumens at Any CCT 2 Nominal Delivered Lumens at Any CCT

APPLICATION

The Aluminum Reflector Pendant's distinctive styling will enhance any space with efficient lighting and striking design. Deco series offers suspended glass and metal tier options.

FEATURE

Speclume series fixtures offer simple contemporary style with functional luminaire performance. All fixtures are designed and manufactured in our factory. Reflector pendant is available in two sizes with direct lighting. Separate finishes may be chosen for fixture and mounting. Interchangeable LED module for ease of maintenance and upgradable. A variety of mounting and finish options available.

FINISH

Multi-stage polyester powder-coat process applied on our dedicated paint lines. A wide variety of standard and custom finishes are available. All exposed materials are chromate pretreated to resist corrosion. Matte white interior is standard.

FLECTRONICS

LED system features Xicato LED module with proprietary phosphor technology that provides consistent stable color with CCT control of +/- $100 \rm K$ over life of the light engine. Base CRl is 83 with 1 x 2-step MacAdam Ellipse binning. High CRl is 98 with 1 x 2-step MacAdam Ellipse binning. Variety of electronic $120 \rm V/277V$ and dimming drivers.

CONSTRUCTION

Fixtures are machined in our factory from 0.125 thick aluminum and finished to specification. Passive machined aluminum heatsink for optimal thermal management. OSD diffusion optic lens standard.

CODE COMPLIANCE

BAA compliant. ETL certified to meet US and Canadian standards. Suitable for dry or damp locations. Manufactured and tested to UL standards No. 1598/8750

SERIES SIZES



RPEXT1214XT



CEILING MOUNT

(SEE MOUNTING PAGES FOR MORE OPTIONS & CANOPY DIMENSIONS.)









RPEXT1014XT SHOWN WITH CM

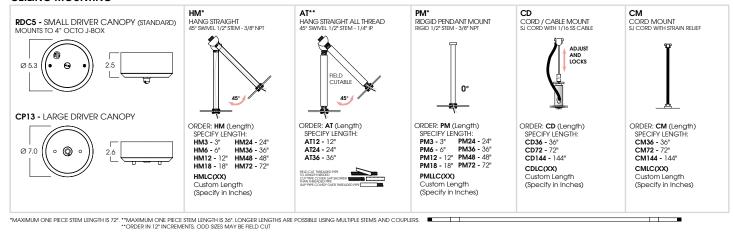



MOUNTING & ACCESSORIES

SOME OPTIONS NOT AVAILABLE ON ALL FIXTURES, CONSULT SPECIFICATION SHEETS, SEE INDIVIDUAL SPECIFICATION SHEETS OR CONSULT FACTORY FOR ADDITIONAL INFORMATION. NOTE: THIS IS TYPICAL OF SPECLUME SPECIFICATION FOR PENDANT MOUNTING. INDIVIDUAL FIXTURES OR PROJECTS MAY HAVE SPECIALIZED REQUIREMENTS.

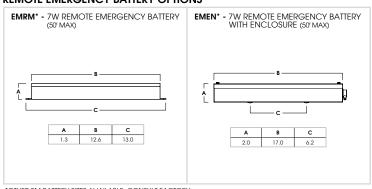


CEILING MOUNTING





REMOTE EMERGENCY BATTERY OPTIONS



*OTHER EM BATTERY SIZES AVAILABLE, CONSULT FACTORY

COLOR OPTIONS - POWDER COAT PAINT FINISHES

NOTE: NO PRINTED IMAGE CAN EQUAL THE EXACT COLOR OF FINISH ON METAL. SEE INDIVIDUAL SPECIFICATION SHEETS OR CONSULT FACTORY FOR ADDITIONAL INFORMATION.



STANDARD CORD / STEM / CANOPY FINISHES

PAINT TIMES

FIXTURE COLOR	STANDARD CORD COLOR	STANDARD CANOPY / STEM COLOR		
Matte White, Textured White	Matte White	Matte White		
Gloss White	Matte White	Gloss White		
Matte Black, Gloss Black, Textured Black	Matte Black	Matte Black		
All Others	Matte Black	Same Color as Fixture		
Custom Color	Contact Factory	Contact Factory		

TIER	COST	AVERAGE PAINT TIME*
Tier 1 - Standard Finishes	\$	0
Tier 2 - Typical Finishes	\$\$	00
Custom Color	Contact Factory	Contact Factory

^{*}CONTACT FACTORY FOR SPECIFIC PRODUCT LEAD TIMES

TIER 1 - STANDARD FINISHES

MW	GW	PT	MB	GB	BZ
Matte White	Gloss White	Platinum Silver	Matte Black	Gloss Black	Bronze

TIER 2 - TYPICAL FINISHES



CUSTOM COLOR FINISHES

CONTACT FACTORY

CC Custom Color



^{*}UNAVAILABLE FOR WET LOCATION

