

ACRYLIC DECO TIER **INCANDESCENT**

CYLINDRO



PROJECT. QUANTITY:

TYPE:

CY0608INC

APPLICATION

Acrylic Deco Tier features floating acrylic shade to obscure light source and cast a decorative light pattern on ceiling. INC Series is designed for indoor damp locations. FEATURES

Speclume series fixtures offer simple contemporary style with functional luminaire performance. All fixtures are designed and manufactured in our factory. The Acrylic Deco Tier floats with micro suspended shade. A variety of finishes and mounting options are available. FINISH

Multi-stage polyester powder-coat process applied on our dedicated paint lines. A wide variety of standard and custom finishes are available. All exposed materials are chromate pretreated to resist corrosion.

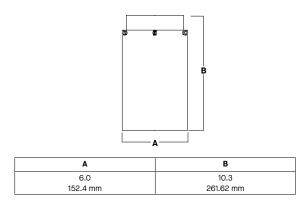
ELECTRONIC

E26 Edison medium base 120V socket for incandescent or LED lamps.

CONSTRUCTION

Fixtures constructed of spun, machined and formed aluminum and optical UV stabilized acrylic. CODE COMPLIANCE

BAA compliant. ETL certified to meet US and Canadian standards. Suitable for dry or damp locations. Manufactured and tested to UL standards No. 1598/8750.



SERIES	M	MOUNTING/OPTIONS ¹		FINISH ³	
CY0608INC	– HM_² AT_²	Cord and Cable Mount Hang Straight Pendant Hang Straight All Thread Pendant/Straight Mount Surface Mount Fuse Holder and Fuse			
			See Page 3 for Full Range of Color Options (83-90082)		

EXAMPLE: CY0608INC/SMBA

NOTES: 1 See Mounting Pages Options and Details on Components and Finishes: 2 Specify Length in Inches: See Mounting Page for Available Lengths 1 Standard Interior Finish 3 See Color Page for More Options/Consult Factory for Special Finishes 4 Standard Interior Finish



ILLUMINATING WHAT'S POSSIBLE.

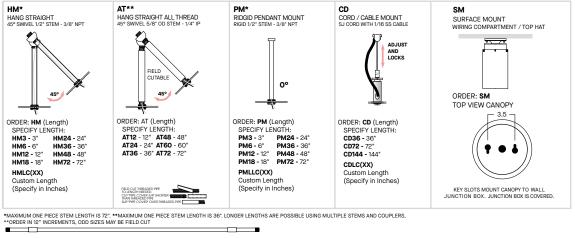
Dimensions and values shown are nominal. Spectrum Lighting continually works to improve products and reserves the right to make changes which may alter the performance or appearance of products.

MOUNTING & ACCESSORIES

SOME OPTIONS NOT AVAILABLE ON ALL FIXTURES, CONSULT SPECIFICATION SHEETS. SEE INDIVIDUAL SPECIFICATION SHEETS OR CONSULT FACTORY FOR ADDITIONAL INFORMATION. NOTE: THIS IS TYPICAL OF SPECIAL SPECIFICATION FOR PENDANT MOUNTING. INDIVIDUAL FIXTURES OR PROJECTS MAY HAVE SPECIALIZED REQUIREMENTS.



CEILING MOUNTING





ILLUMINATING WHAT'S POSSIBLE.

COLOR OPTIONS - POWDER COAT PAINT FINISHES


NOTE: NO PRINTED IMAGE CAN EQUAL THE EXACT COLOR OF FINISH ON METAL. SEE INDIVIDUAL SPECIFICATION SHEETS OR CONSULT FACTORY FOR ADDITIONAL INFORMATION.

STANDARD CORD / STEM / CANOPY FINISHES

FIXTURE COLOR	STANDARD CORD COLOR	STANDARD CANOPY / STEM COLOR	TIER	COST	AVERAGE PAINT TIME*
Matte White, Textured White	Matte White	Matte White	Tier 1 - Standard Finishes	\$	Ū
Gloss White	Matte White	Gloss White	Tier 2 - Typical Finishes	\$\$	00
Matte Black, Gloss Black, Textured Black	Matte Black	Matte Black	Tier 3 - Special Metal Finishes	\$\$\$	000
All Others	Matte Black	Same Color as Fixture	Custom Color	Contact Factory	Contact Factory
Custom Color	Contact Factory	Contact Factory	*CONTACT FACTORY FOR SPECIFIC PI	RODUCT I FAD TIMES	

PAINT TIMES

TIER 1 - STANDARD FINISHES



TIER 2 - TYPICAL FINISHES



TIER 3 - SPECIAL METAL FINISHES



CUSTOM COLOR FINISHES

CONTACT FACTORY



*UNAVAILABLE FOR WET LOCATION **UNAVAILABLE FOR INTERIOR



ILLUMINATING WHAT'S POSSIBLE.

