


MINI DOCK LIGHT **INCANDESCENT** HMI SERIES

PROJECT:

QUANTITY:

TYPE:





| SERIES | MOUNTING ¹ | | | FINISH ² | | WET KIT | |
|---------------------------------------|-----------------------|---------------|-----------------|--|------|------------------|--|
| DG09INC | SM | Surface Mount | MW ³ | Matte White | WLKA | Wet Location Kit | |
| Lens/Grille DSO9INC Lens/Eyelid | | | | | | | |
| | | | fc | See Page 3 for Full Range of Color Options (83-90083) | | | |
| | | | | | | | |

EXAMPLE: DG09INC/SM/MW

NOTES: 1 May be Ceiling or Wall Mounted 2 See Color Page for More Options/Consult Factory for Special Finishes 3 Standard Interior Finish

SPECLIGHT.COM · 994 JEFFERSON ST. FALL RIVER, MA 02721 · 508.678.2303

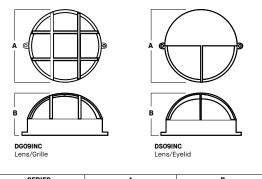


ILLUMINATING WHAT'S POSSIBLE.



MINI DOCK LIGHT INCANDESCENT HMI SERIES

HOUSING DIMENSIONS



| SERIES | Α | В |
|---------|------|------|
| DG09INC | 10.5 | 6.0 |
| DS09INC | 10.5 | 6.25 |

APPLICATION

Mini Dock Light LED Series for area lighting.

FEATURES

Spectrum Lighting's RLM series are classic lighting fixture designs reimagined with modern LED light sources and materials. Fixtures may be wall or ceiling mounted. LED module and driver are serviceable for future replacement and maintenance. Available as surface mount only.

FINISH

Multi-stage polyester powder-coat process applied on our dedicated paint lines. Variety of standard and custom finishes are available. All exposed materials are chromate pretreated to resist corrosion.

ELECTRONICS

E26 Edison medium base 120V socket for incandescent or LED lamps.

CONSTRUCTION

Fixtures are die-cast aluminum. Gasket are machine cut neoprene. Glass is molded heavy wall.

CODE COMPLIANCE

BAA compliant. ETL certified to meet US and Canadian standards. Suitable for dry or damp locations. Wet Location Option. Manufactured and tested to UL standards No. 1598/8750.

COLOR OPTIONS - POWDER COAT PAINT FINISHES

NOTE: NO PRINTED IMAGE CAN EQUAL THE EXACT COLOR OF FINISH ON METAL. SEE INDIVIDUAL SPECIFICATION SHEETS OR CONSULT FACTORY FOR ADDITIONAL INFORMATION.

STANDARD CORD / STEM / CANOPY FINISHES

| FIXTURE COLOR | STANDARD CORD COLOR | STANDARD CANOPY / STEM COLOR | TIER | COST | AVERAGE PAINT TIME* | |
|--|---------------------|------------------------------|--|-----------------|---------------------|--|
| Matte White, Textured White | Matte White | Matte White | Tier 1 - Standard Finishes | \$ | Ū | |
| Gloss White | Matte White | Gloss White | Tier 2 - Typical Finishes | \$\$ | 00 | |
| Matte Black, Gloss Black, Textured Black | Matte Black | Matte Black | Tier 3 - Special Metal Finishes | \$\$\$ | 000 | |
| All Others | Matte Black | Same Color as Fixture | Custom Color | Contact Factory | Contact Factory | |
| Custom Color | Contact Factory | Contact Factory | *CONTACT FACTORY FOR SPECIFIC PRODUCT LEAD TIMES | | | |

PAINT TIMES


TIER 1 - STANDARD FINISHES



TIER 2 - TYPICAL FINISHES



TIER 3 - SPECIAL METAL FINISHES



CUSTOM COLOR FINISHES

CONTACT FACTORY



*UNAVAILABLE FOR WET LOCATION

