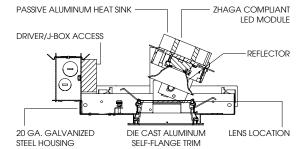



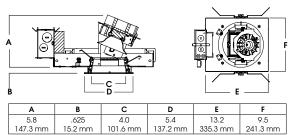
4" SQUARE ADJUSTABLE ACCENT

PC SERIES / 3000 LUMENS









SAFO4PC - TRIM FLANGE / NON IC RATED

APPLICATIONS

4" square LED adjustable accent light with finished trim flange for Non-IC installations. **FEATURES**

LED module tilts 35°, rotates 360°. Two-stage interchangeable optical and lens systems for smooth light distribution. Zhaga LED module for ease of maintenance and replacement. Shallow plenum design. Tool-less LED module, driver, and J-Box access. Multi-Bar mounting brackets. BH27 Standard aluminum mounting bars included. Posi-lock trim retention torsion springs. Integral 0.625" collar, with plaster option (PR) for up to 3" thick ceiling.

TRIM FINISH

A variety of architectural powdercoat and anodized finishes are available. Matte White flange is standard.

ELECTRONICS

LED module features high brightness Philips LEDs. 3-step MacAdam Ellipse binning and 80 and 90 CRI available Variety of electronic 120V/277V and dimming drivers.

CONSTRUCTION

Housing/frame constructed of #20 ga. galvanized steel to resist corrosion. Self-Flanged one piece trim die cast high purity aluminum and finished to specification.

CODE COMPLIANCE

BAA Compliant. Non-IC rated. UL listed for damp locations. Optional Wet location. Manufactured and tested to UL standards No. 1598/8750.

WATTAGE TO LUMENS UPDATE										
CURRENT PART NUMBER EXAMPLE	PREVIOUS PART NUMBER EXAMPLE	SOURCE LUMENS ¹	SYSTEM WATTS							
SAFO4PC10L	SAFO4OC10L	1100	15.2							
SAFO4PC20L	SAFO4OC20L	2100	23.5							
SAFO4PC30L	SAFO4OC30L	3000	31.0							





LED MODULE TILTS AND LOCKS TO 35° AND ROTATES AND LOCKS 360° WHILE MAINTAINING CENTER BEAM FOCUS

SERIES	LUI	MENS ¹	С	CT	OP	rics	DRIVER / VOLTAGE ²		OPTIONS ³		TRIM	FINISH		TRIM OPTIONS8			
SAFO4PC		80 CRI		ND	20°	E_	Electronic Driver	1 1	20V	BH274	27" Solid Bars	SA4FPC ⁵	MW ⁶	Matte White	SOX ⁹	Micro Prism Solite™ Lens	
	10L	1100 Lm	27K	2700K	MD	30°	DS10_	10%, 0-10V	2 2	277V	H12	12" - 24" Expandable Bars		MB	Matte Black	GLX10	Clear Glass Lens
	20L	2100 Lm	30K	3000K	WD	40°	DO10_	1%, 0-10V			H06	6" - 12" Expandable Bars		PT	Platinum	PGX	Prismatic Glass Lens
	30L	3100 Lm	35K	3500K	XW	50°					CB24	24" C-Channel Bars		BZ	Bronze	FGX	Frosted Glass Lens
			40K	4000K							EM	7W Emergency Battery Test		CH	Charcoal		
												Switch Remote		AS	Anodic Sapphire	sow	Micro Prism Solite™ Lens
														AM	Anodic Malachite		Wet Location
														SN	Sun Gold	GLW	Clear Glass Lens
	90 CRI												co	Copper Metallic		Wet Location	
	10L	1000 Lm	27HK	2700K										GH	Graphite	PGW	Prismatic Glass Lens
	20L	2000 Lm	30HK	3000K										CC7	Custom Color		Wet Location
																FGW	Frosted Glass Lens
																	Wet Location
																PF 11	Polished Flange
																AMB	Anti Microbial Finish

EXAMPLE: SAFO4PC10L35KMDE1/H12/SA4FPCMWSOX

Notice.

1 Nominal Source Lumens at 30K 2 Contact Factory for Additional Options 3 See Product Options Page for Details 4 Standard Bar Hangers 5 "F" Indicates Self-Flange Trim, Matte White Standard 6 Standard Finish 7 Contact Factory for Special Finishes 8 Contact Factory for Special Lenses / Louvers 9 Standard Lens for MD, WD, XW 10 Standard Lens for ND 11 Flange and Reflector Same Finish



PROJECT:







Dimensions and values shown are nominal. Spectrum Lighting continually works to improve products and reserves the right to make changes which may alter the performance or appearance of products.