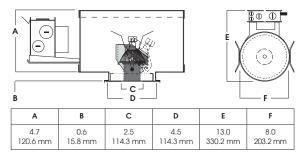


ALUMINUM REFLECTOR TRIM





PZ FITTER WITH PLASTER MESH



3.5" MINI SQUARE VERSA LIGHT

recessed fixtures

MR16 SERIES / 65 WATT MAX INC

SGDG4SQF APPLICATION

3.5" square Versa light MR16 for flush fit plaster installations.

FEATURES

Housing accepts a variety of trims. Trim rotates 360° for easy alignment, lamp tilts and locks to 45°. Shallow plenum fixture design fits most ceiling applications. Tool-less transformer and J-box access. Multi-bar adjustable mounting brackets. Posi-lock trim retention springs. Integral 0.625" collar, with Deep Ceiling Extension (PR) consult factory. Maximum wattage label (MWL) for low wattage Halogen or LED lamps.

TRIM FINISH

A variety of architectural powdercoat and colors are available on reflector/trim. Plaster mesh fitter included.

ELECTRONICS

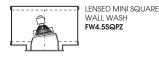
Electronic 120v transformer is standard. 277v electronic, 120 or 277v magnetic, 120v LED rated electronic and remote transformer options. High temperature rated porcelain GU10 socket.

CONSTRUCTION

Housing constructed of 20 ga. spun and fabricated are aluminum. Reflectors spun from .063 high purity aluminum and finished to specification.

LABELS

ARRA Compliant. ETL listed for damp locations. Manufactured and tested to UL Standard No. 1598.





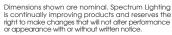
RECESSED HOUSING SPECIFICATION						TRIM SPECIFICATION									
SERIES	TRANSFORMER		OPTIONS	TRIMLESS ³		TRIM / FINISH⁴				TRIM OPTIONS ⁹		FIXTURE LAMPING			
SGDG4SQF	E1	Electronic, 120v	BH6	Expandable Bar	PZ4.5SQ	Trimless	FW4.5SQPZ ⁵	White Sq.	SG ⁸	Semi-Diffuse	GL10	Clear Glass Lens	LAMP	MAX WATT	
	E2	Electronic, 277v		Hangers, 6" - 12"		4"		w/Black	HZ	Haze Full Diffuse	GS	Gasket	MR16	65W	
	MGN1	Magnetic	BH12	Expandable Bar		Square	SW4.5SQPZ ⁶	Interior	MW	Matte White	SO	Micro Prism	MICTO	0011	
		Transformer, 120v		Hangers, 12" - 24"		Fitter		Shallow	MB	Matte Black		Solite™ Lens			
	MGN2	Magnetic	CB24	C-Channel Bars				Downlight	AC	Anodic	PG	Prismatic (T73) Lens			
		Transformer, 277v	CR	Corrosion Resistant			WW4.5SQPZ	Wall Wash		Champagne	LN16	See Recessed			
	E1LED	Transformer for	FS	Fusing			LW4.5SQPZ7	Lensed	AS	Anodic Sapphire		Fixtures/Lens			
		Use with LED MR16	MWL(**)1	Maximum Wattage			AW4.5SQPZ	Adjustable	PT	Platinum Silver		Options for Lens,			
		Lamps 120V		Dedicated Transformer					OB	Oil Rubbed Bronze		Louver and Filter			
	NTR	No Transformer for		and Label					CH	Charcoal		Accessories			
		Remote Transformer	PR ²	Deep Ceiling Extension					AS	Anodic Sapphire					
		Application	TBC	T-bar Clips					AM	Anodic Malachite					
	GU10	GU10 120V Socket	TR	Top Relamping Option					SN	Sun Gold					
		No Transformer	RTT150E1	150W Remote					со	Copper Metallic					
				Transformer					GH	Graphite					
			RTT300E1	300W Remote					сс	Custom Color					
				Transformer											

EXAMPLE: SGDG4SQFE1/PZ4.5SQ/FW4.5SQPZ GL

PROJECT:

CAT. NO .:

NOTES: 1 20W, 37W, 50W 2 Contact Factory 3 PZ4RP - Flush Plaster Mesh Fitter Required 4 Contact Factory for Special Finishes 5 2.0 Regressed 6 0.5 Regressed 7 Wet Location 8 Standard Finish 9 Contact Factory for Special Lenses/Louvers 10 Standard Lens





IGHTING INC. WWW.SPECLIGHT.COM • 994 JEFFERSON STREET, FALL RIVER, MA 02721 • 508.678.2303 FAX 508.678.2260

TYPE:

1601

LED **MR16**

MADE IN THE USA